








CURVILINEAR AESTHETIC FEELING COMFORTABLE WORKING EXPERIENCE











 Double back frame structure, upper and lower body, lower back adaptive.

2. Chase back and hold the waist for better support.

3. Rely on automatic rebound and support the waist.

4. Self-adaptive lifting and rotating adjustment head rest.

Double Support for your Lower Back

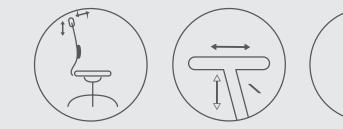




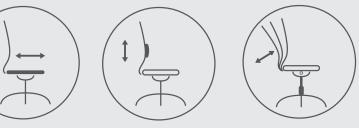










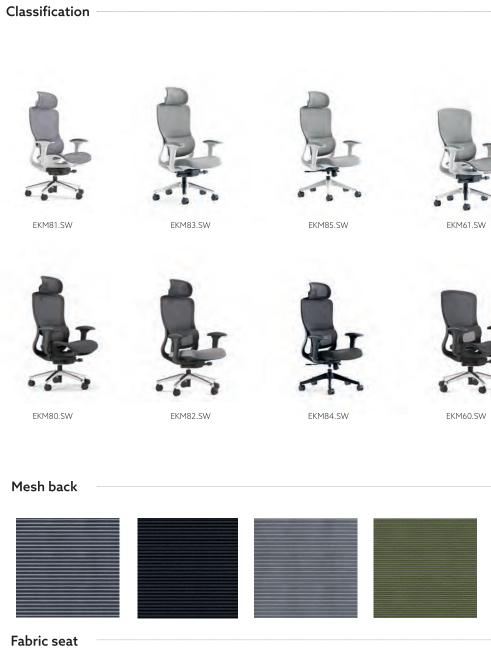




but also a kind of ability. Carmen has just the right amount of support to give you the comfort of a soft embrace, so lean back and rest for a better start.













EKM60.SW



EKM62.SW

